400 Series Pressure Reducing

Pressure Reducing Valve

IR-420-XZ

The BERMAD Model IR-420-XZ Pressure Reducing Valve is a hydraulically operated, diaphragm actuated control valve that reduces higher upstream pressure to lower constant downstream pressure regardless of fluctuating demand and opens fully upon line pressure drop.



Features and Benefits

- 3-Way Hydraulically Actuated Pressure Reducing Valve
 - Protects downstream systemsOpens fully upon line pressure drop
- Advanced Globe Hydro-Efficient Design
- Unobstructed flow path
- Single moving part
- High flow capacity
- Fully Supported & Balanced Diaphragm
- Requires low actuation pressure
- Excellent low flow regulation performance
- Progressively restrains valve closing
- Prevents diaphragm distortion
- User Friendly Design
 - Easy pressure setting
 - Simple in-line inspection and service
 - Easy addition of control features

Typical Applications

- Pressure Reducing Stations
- Flow and Leakage Reduction
- Systems Subject to Varying Supply Pressure
- Energy Saving Irrigation Systems
- Downhill Supply Lines
- Pressure Zoning
- System Maintenance Savings

- [1] BERMAD Model IR-420-XZ reduces line pressure, protecting downhill line and consumers.
- [2] BERMAD Pressure Relief Valve Model 73Q
- [3] BERMAD Strainer Model 70F



BERMAD Irrigation

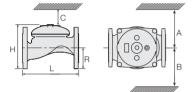
IR-420-XZ

For full technical details, refer to Engineering Section.

Technical Specifications

Dimensions and Weights

Size	DN	80	100	150	200	250	300	350	400
	Inch	3	4	6	8	10	12	14	16
L	mm	250	320	415	500	605	725	742	742
	inch	9.8	12.6	16.3	19.8	23.8	28.5	29.2	29.2
н	mm	210	242	345	430	460	635	655	965
	inch	8.3	9.5	13.6	16.9	18.1	25	25.8	38
С	mm	125	145	207	258	276	381	393	579
	inch	5	5.7	8.2	10.2	10.9	15	15.5	22.8
R	mm	100	112	140	170	202	242	260	300
	inch	3.9	4.4	5.5	6.7	8	9.5	10.2	11.8
А; В	mm	300	312	353	383	403	490	494	500
	inch	11.8	12.3	13.9	15.1	15.9	19.3	19.4	19.7
Weight	Kg	19	28	68	125	140	290	358	377
	lb.	41.9	61.7	149.9	275.6	308.6	639.3	789.2	831.1



Technical Data

Patterns and Sizes: Globe: 3-16"; DN80-400 Angle: 3-4"; DN80-100 End Connections:

Size		3"	4"	6"	8-16"
Size		DN80	DN100	DN150	DN200-400
Thursday	Globe	=			
Threaded	Angle	=			
Flanged	Globe	=			
Flanged	Angle	-			
Grooved	Globe	•			
Grooved	Angle				

Pressure Rating: 16 bar; 232 psi

Operating Pressure Range:0.5-16 bar; 7-232 psi For lower pressure requirements, consult factory. Setting Range: 1.5-16 bar; 22-232 psi

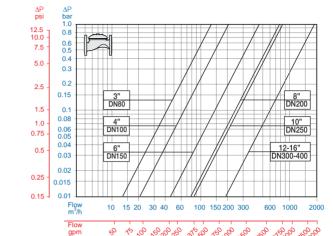
Setting ranges vary according to specific pilot spring. Please consult factory.

Materials: Body and Cover:

Polyester Coated Cast or (10"; DN250 and larger) Ductile Iron Spring: Stainless Steel Diaphragm: Nylon fabric Reinforced NR with rugged insert Bolts, Studs and Nuts: Zinc-Cobalt plated Steel Control Accessories: Brass Tubing and Fittings: Reinforced Plastic and Brass

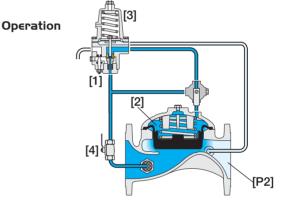
How to Order

Please specify the requested valve in the following sequence: (for more options, refer to Ordering Guide.)



Flow Chart

gom ତ ^ ୬ ୫ ୫ ୫ ୫ ୫ ୫ ୫ ୫ ୫ ୫ ୫ ୫ ୫ ୫



The Pressure Reducing Pilot [1] senses Downstream Pressure [P2]. It diverts line pressure into the Control Chamber [2] should [P2] rise above setting. Pressure then accumulates in the control chamber causing the Valve to throttle closed, decreasing [P2] to pilot setting. The pilot releases accumulated pressure to the atmosphere when [P2] falls below setting, thereby causing the Valve to open. Should line pressure remain below setting - the Valve opens fully. The Manual Selector [2] enables local manual closing.

Sector	Size	Primary Feature	Additional Feature	Additional Feature	Pattern	Construction Materials	End Connections	Coating	Voltage -Main Valve Position	Tubing & Fittings	Additonal Attributes
IR	3-16" Other sizes available on request.	420	00	-	G		16	PG	-	PB	XZ
Globe Angle (up to	9 4"; DN100)	G A	ISO-16 ISO-10 IS 14 (ISO 10 ANSI-125 ANSI-150	/4 Holes)	16 10 14 A1 A5	0	& Brass Fittings g & Brass Fittings	PB CB	3-Way Control Manual Selecto Large Control Valve Position Flow Stem ⁽¹⁾	or Filter	X Z F I M
Cast Iron (up to 8"; DN200) I Ductile Iron (10"; DN250 & above) C		BST-D E						(1) Standard Irrig unfitted to Att Other attributes a	ributes I, M.		



The information herein is subject to change without notice. BERMAD shall not be held liable for any errors. All rights reserved. © Copyright by BERMAD. PC4AE20-RX-1 06



Pressure Reducing